Block 1/9 – Building Snowmen

Hosted by Pat Sloan At Ilovetomakequilts.com

My Winter Fun! Block Wed Mystery Sew along is about the fun things we do in the winter. I know there will be way more than 9 of them! I'm starting off with one that has to make anyone smile, Building Snowmen!! I always hope the

Block is 12.5" x 12.5" Finished size 12" x 12"

first snow of the year is 'good snowman' snow. Not too light, and not too wet... With enough of it!

When you make your block share a favorite building snowman story with me!

Enter your email for my notice of each new block release & join my online group to share with everyone!

Cutting Directions

Light fabrics

- Cut 4 strips 2.5" x 5.5"
- Cut 4 strips 2.5" x 3.5"

Medium Fabric

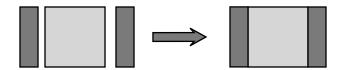
- Cut 1 squares 5.5" x 5.5"

Dark Fabric

- Cut 2 strips 2" x 8.5"
- Cut 2 strips 2" x 5.5"
- Cut 4 squares 2.5" x 2.5"

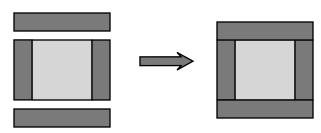
Directions

1) Following the Diagram, sew the dark 2" x 5.5" strips To the side of the Medium square



2) Following the Diagram, sew the dark 2" x 8.5" strips To the side of the Medium square Measure to 8.5" x 8.5"

Make 1 unit



I Love to Make Qu

A site for Passionate Quilters Hosted by Pat Sloan



Website PatSloan.com - Articles & Tutorials blog.PatSloan.com Online Community Facebook.com/PatSloanQuiltFun

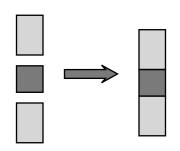
©2019 Pat Sloan & Co. All rights reserved. This page may only be copied for personal use.

WINTER FUN! I Love to Make Quilts.com
A site for Passionate Quilters

Directions

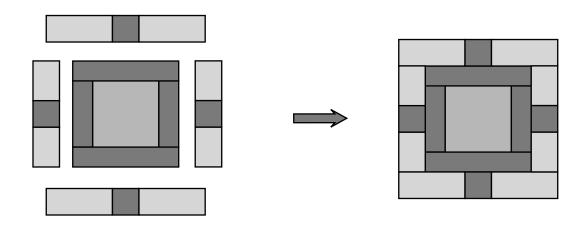
3) Following the diagram sew the 5.5" light strips on either side of the dark 2.5" square Measures 2.5" x 12.5" Make 2

4) Following the diagram sew 3.5" light strips on either side of the dark 2.5" square Measures 2.5" x 8.5" Make 2



Hosted by Pat Sloan

5) Following the diagram, Assemble the block by sewing the 8.5" units to the sides Sew the 12.5" units to the top and bottom Make 1 Measures 12.5" x 12.5"



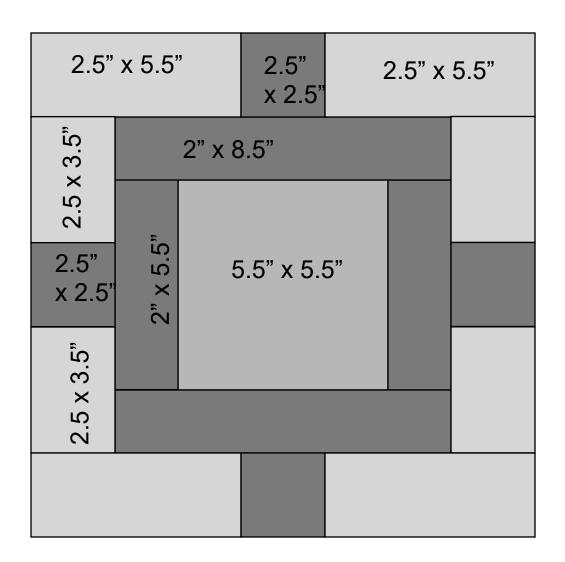


Block 1/9 – Building Snowmen



Unfinished / CUTTING Sizes

See directions for more details



Block is 12.5" x 12.5"

IN the Quilt it is finished size 12" x 12"




Block 1/9 – Building Snowmen

Website PatSloan.com - Articles & Tutorials blog.PatSloan.com
Online Community Facebook.com/PatSloanQuiltFun
©2019 Pat Sloan & Co. All rights reserved. This page may only be copied for personal use.

I Love to Make Quilts.com
A site for Passionate Quilters

Hosted by Pat Sloan




BONUS PROJECT using Block 1/9 – Building Snowmen Pat Sloan

48.5" x 60.5" - 20 Blocks



I Love to Make Quilts.com
A site for Passionate Quilters

Hosted by Pat Sloan



BONUS Project Coloring Page Block 1/9 – Building Snowmen

(Page - 5)

